

Concepts of Genetics

ELEVENTH EDITION

William S. Klug • Michael R. Cummings Charlotte A. Spencer • Michael A. Palladino





CONCEPTS OF GENETICS

ELEVENTH EDITION GLOBAL EDITION

William S. Klug

THE COLLEGE OF NEW JERSEY

Michael R. Cummings

ILLINOIS INSTITUTE OF TECHNOLOGY

Charlotte A. Spencer UNIVERSITY OF ALBERTA

Michael A. Palladino

MONMOUTH UNIVERSITY

With contributions by

Darrell Killian

PEARSON

Boston Columbus Indianapolis New York San Francisco Amsterdam Cape Town Dubai London Madrid Milan Munich Paris Montréal Toronto Delhi Mexico City São Paulo Sydney Hong Kong Seoul Singapore Taipei Tokyo Credits and acknowledgments for materials borrowed from other sources and reproduced, with permission, in this textbook appear on the appropriate page within the text.

Pearson Education Limited Edinburgh Gate Harlow Essex CM20 2JE England

and Associated Companies throughout the world

Visit us on the World Wide Web at: www.pearsonglobaleditions.com

© Pearson Education Limited 2016

The rights of William S. Klug, Michael R. Cummings, Charlotte A. Spencer, and Michael A. Palladino to be identified as the authors of this work have been asserted by them in accordance with the Copyright, Designs and Patents Act 1988.

Authorized adaptation from the United States edition, entitled Concepts of Genetics, 11th edition, *ISBN 978-0-321-94891-5*, by William S. Klug, Michael R. Cummings, Charlotte A. Spencer, and Michael A. Palladino, *published by Pearson Education* © 2015.

All rights reserved. No part of this publication may be reproduced, stored in a retrieval system, or transmitted in any form or by any means, electronic, mechanical, photocopying, recording or otherwise, without either the prior written permission of the publisher or a license permitting restricted copying in the United Kingdom issued by the Copyright Licensing Agency Ltd, Saffron House, 6–10 Kirby Street, London EC 1N 8TS.

All trademarks used herein are the property of their respective owners. The use of any trademark in this text does not vest in the author or publisher any trademark ownership rights in such trademarks, nor does the use of such trademarks imply any affiliation with or endorsement of this book by such owners.

Readers may view, browse, and/or download material for temporary copying purposes only, provided these uses are for noncommercial personal purposes. Except as provided by law, this material may not be further reproduced, distributed, transmitted, modified, adapted, performed, displayed, published, or sold in whole or in part, without prior written permission from the publisher.

Many of the designations by manufacturers and sellers to distinguish their products are claimed as trademarks. Where those designations appear in this book, and the publisher was aware of a trademark claim, the designations have been printed in initial caps or all caps.

MasteringGenetics is a trademark, in the U.S. and/or other countries, of Pearson Education, Inc. or its affiliates.

ISBN 10: 1-292-07726-3 ISBN 13: 978-1-292-07726-0

British Library Cataloguing-in-Publication Data A catalogue record for this book is available from the British Library

 $10\ 9\ 8\ 7\ 6\ 5\ 4\ 3\ 2\ 1$

Typeset by Cenveo® Publisher Services

Printed and bound by Vivar in Malaysia

Editor-in-Chief: Beth Wilbur Senior Acquisitions Editor: Michael Gillespie Executive Director of Development: Deborah Gale Executive Editorial Manager: Ginnie Simione-Jutson Project Editor: Dusty Friedman Editorial Assistant: Chloe Veylit Text Permissions Project Manager: Timothy Nicholls Text Permissions Specialist: PreMedia Global USA, Inc. Program Manager Team Lead: Michael Early Program Manager: Anna Amato Project Manager Team Lead: David Zielonka Project Manager: Lori Newman Project Manager-Instructor Media: Edward Lee Production Management and Composition: Cenveo® **Publisher Services** Copyeditor: Betty Pessagno Proofreader: Joanna Dinsmore Senior Acquisitions Editor, Global Edition: Priyanka Ahuja Project Editor, Global Edition: Amrita Naskar Manager, Media Production, Global Edition: Vikram Kumar Senior Manufacturing Controller, Production, Global Edition: Trudy Kimber Design Manager: Marilyn Perry Interior Designer: Cenveo Publisher Services Cover Designer: Lumina Datamatics Ltd. Illustrators: Imagineeringart.com, Inc. Image Lead: Donna Kalal Photo Researcher and Permissions Management: PreMedia Global USA, Inc. Manufacturing Buyer: Jeffrey Sargent Director of Marketing: Christy Lesko Executive Marketing Manager: Lauren Harp Executive Media Producer: Laura Tommasi Associate Content Producer: Daniel Ross

Cover Photo Credit: val lawless/Shutterstock

Dedication

To Kathy, Lee Ann, Bob, and Cindy, who mean the very most to us, and serve as our respective foundations when we are writing, and when we are not.

WSK, MRC, CAS, and MAP

William S. Klug is an Emeritus Professor of Biology at The College of New Jersey (formerly Trenton State College) in Ewing, New Jersey, where he served as Chair of the Biology Department for 17 years. He received his B.A. degree in Biology from Wabash College in Crawfordsville, Indiana, and his Ph.D. from Northwestern University in Evanston, Illinois. Prior to coming to The College of New Jersey, he was on the faculty of Wabash College as an Assistant Professor, where he first taught genetics, as well as general biology and electron microscopy. His research interests have involved ultrastructural and molecular genetic studies of development, utilizing oogenesis in Drosophila as a model system. He has taught the genetics course as well as the senior capstone seminar course in Human and Molecular Genetics to undergraduate biology majors for over four decades. He was the recipient in 2001 of the first annual teaching award given at The College of New Jersey, granted to the faculty member who "most challenges students to achieve high standards." He also received the 2004 Outstanding Professor Award from Sigma Pi International, and in the same year, he was nominated as the Educator of the Year, an award given by the Research and Development Council of New Jersey.

Michael R. Cummings is Research Professor in the Department of Biological, Chemical, and Physical Sciences at Illinois Institute of Technology, Chicago, Illinois. For more than 25 years, he was a faculty member in the Department of Biological Sciences and in the Department of Molecular Genetics at the University of Illinois at Chicago. He has also served on the faculties of Northwestern University and Florida State University. He received his B.A. from St. Mary's College in Winona, Minnesota, and his M.S. and Ph.D. from Northwestern University in Evanston, Illinois. In addition to this text and its companion volumes, he has also written textbooks in human genetics and general biology for nonmajors. His research interests center on the molecular organization and physical mapping of the heterochromatic regions of human acrocentric chromosomes. At the undergraduate level, he teaches courses in Mendelian and molecular genetics, human genetics, and general biology, and has received numerous awards for teaching excellence given by university faculty, student organizations, and graduating seniors.

Charlotte A. Spencer is a retired Associate Professor from the Department of Oncology at the University of Alberta in Edmonton, Alberta, Canada. She has also served as a faculty member in the Department of Biochemistry at the University of Alberta. She received her B.Sc. in Microbiology from the University of British Columbia and her Ph.D. in Genetics from the University of Alberta, followed by postdoctoral training at the Fred Hutchinson Cancer Research Center in Seattle, Washington. Her research interests involve the regulation of RNA polymerase II transcription in cancer cells, cells infected with DNA viruses, and cells traversing the mitotic phase of the cell cycle. She has taught courses in biochemistry, genetics, molecular biology, and oncology, at both undergraduate and graduate levels. In addition, she has written booklets in the Prentice Hall Exploring Biology series, which are aimed at the undergraduate nonmajor level.

Michael A. Palladino is Dean of the School of Science and Professor of Biology at Monmouth University in West Long Branch, New Jersey. He received his B.S. degree in Biology from Trenton State College (now known as The College of New Jersey) and his Ph.D. in Anatomy and Cell Biology from the University of Virginia. He directs an active laboratory of undergraduate student researchers studying molecular mechanisms involved in innate immunity of mammalian male reproductive organs and genes involved in oxygen homeostasis and ischemic injury of the testis. He has taught a wide range of courses for both majors and nonmajors and currently teaches genetics, biotechnology, endocrinology, and laboratory in cell and molecular biology. He has received several awards for research and teaching, including the 2009 Young Investigator Award of the American Society of Andrology, the 2005 Distinguished Teacher Award from Monmouth University, and the 2005 Caring Heart Award from the New Jersey Association for Biomedical Research. He is co-author of the undergraduate textbook Introduction to Biotechnology, Series Editor for the Benjamin Cummings Special Topics in Biology booklet series, and author of the first booklet in the series, Understanding the Human Genome Project.

Brief Contents

PART ONE GENES, CHROMOSOMES, AND HEREDITY

- 1 Introduction to Genetics 35
- 2 Mitosis and Meiosis 50
- 3 Mendelian Genetics 74
- 4 Extensions of Mendelian Genetics 104
- 5 Chromosome Mapping in Eukaryotes 138
- 6 Genetic Analysis and Mapping in Bacteria and Bacteriophages 168
- 7 Sex Determination and Sex Chromosomes 198
- 8 Chromosome Mutations: Variation in Number and Arrangement 222
- 9 Extranuclear Inheritance 248

PART TWO

DNA: STRUCTURE, REPLICATION, AND VARIATION

- 10 DNA Structure and Analysis 265
- 11 DNA Replication and Recombination 295
- 12 DNA Organization in Chromosomes 322

PART THREE

GENE EXPRESSION, REGULATION, AND DEVELOPMENT

- **13** The Genetic Code and Transcription 342
- 14 Translation and Proteins 371
- **15** Gene Mutation, DNA Repair, and Transposition 401
- **16** Regulation of Gene Expression in Prokaryotes 430
- 17 Regulation of Gene Expression in Eukaryotes 451
- 18 Developmental Genetics 479
- 19 Cancer and Regulation of the Cell Cycle 503

PART FOUR GENOMICS

- 20 Recombinant DNA Technology 523
- 21 Genomics, Bioinformatics, and Proteomics 556
- 22 Applications and Ethics of Genetic Engineering and Biotechnology 603

PART FIVE

GENETICS OF ORGANISMS AND POPULATIONS

- 23 Quantitative Genetics and Multifactorial Traits 638
- 24 Neurogenetics 659
- **25** Population and Evolutionary Genetics 681

SPECIAL TOPICS IN MODERN GENETICS

- 1 Epigenetics 708
- 2 Emerging Roles of RNA 718
- 3 DNA Forensics 735
- 4 Genomics and Personalized Medicine 746
- 5 Genetically Modified Foods 758
- 6 Gene Therapy 772

Appendix A Selected Readings 787

Appendix B Answers to Selected Problems 799

Glossary 841

Credits 863

Index 867

Explore Cutting Edge Topics

EXPANDED!

Six Special Topics in Modern Genetics

mini-chapters concisely explore cutting-edge, engaging, relevant topics, and three are new to the **Fleventh Edition:**

- Epigenetics
- New! Emerging Roles of RNA
- DNA Forensics
- Genomics and Personalized Medicine
- New! Genetically **Modified Foods**
- *New!* Gene Therapy

SPECIAL TOPICS IN MODERN GENETICS 5

Genetically Modified Foods

hroughout the ages, humans have used selective breeding techniques to create plants and animals with desirable genetic traits. By selecting organisms with naturally occurring or mutagen-induced variations and breeding them to establish the phenotype, we have evolved varieties that now feed our growing populations and support our complex civilizations.

Although we have had tremendous success shuffling

"Genetic engineering

of animals and

plants promised

an exciting new

phase in scientific

agriculture,

with increased

productivity, reduced

pesticide use, and

enhanced flavor and

nutrition."

genes through selective breeding, the process is a slow one. When recombinant DNA technologies emerged in the 1970s and 1980s, scientists realized that they could modify agriculturally significant organisms in a more precise and rapid way-by identifying and cloning genes that confer desirable traits, then introducing these genes into organisms. Genetic engineering of animals and plants prom-ised an exciting new phase in scientific agriculture, with increased productivity, reduced pesticide use, and enhanced flavor and nutrition.

Beginning in the 1990s, scientists created a large number of genetically modi-fied (GM) food varieties. The first one,

approved for sale in 1994, was the Flavr Savr tomato-a tomato that stayed firm and ripe longer than non-GM tomatoes. Soon afterward, other GM foods were developed: papaya and zucchini with resistance to virus infection, canola containing the tropical oil laurate, corn and cotton plants with resistance to insects, and soybeans and sugar beets with tolerance to agricultural herbicides. By 2012, more than 200 different GM crop varieties had been created. Worldwide, GM crops are planted on 170 million hectares of arable land, with a global value of \$15 billion for GM seeds.

Although many people see great potential for GM foods—to help address malnutrition in a world with a grow ing human population and climate change—others question

violence. On August 8, 2013, 400 protesters broke through security fences surrounding a field trial of Golden Rice in the Bicol region of the Philippines (ST Figure 5-1). Within 15 minutes, they had uprooted and trampled most of the GM rice plants. The attackers argued that Golden Rice was a threat to human health and biodiversity and would lead to Western corporate control of local food crops

Opposition to GM foods is not unique to Golden Rice. In 2013, approximately two million people marched against GM foods in rallies held in 52 countries. Some countries have outright bans on all GM foods, whereas others embrace the technologies. Opponents cite safety and environmental concerns, while some scientists and commercial interests extol the almost limitless virtues of GM foods. The topic of GM food attracts hyperbole and exaggerated rhetoric, information, and misinformation-on both sides of

> the debate. So, what are the truths about GM foods? In this Special Topic chapter, we will introduce the science behind GM foods and examine the promises and problems



6. What measures have been taken to alleviate vitamin A deficiencies in developing countries? To date, how successful have these strategies been? 7. What is Golden Rice 2, and how was it created? 8. Describe how plants can be transformed using biolistic methods. How does this method compare with Agrobacterium tumfaciens-mediated transformation? 9. How do positive and negative selection techniques contribute to the development of GM crop? 10. Describe how the Roundup-Ready sorben variety was developed, and what genes were used to transform the soybean plants. Anti-GM protesters attacking Golden Rice st 8, 2013, protesters in the Philippines broke rity fence and destroyed an experimental field of

hilippine Department of Agriculture Regional Field Unit 5)

NEW! **End-of-Chapter**

Questions are provided for each Special Topic chapter to help students review key ideas and to facilitate class discussions. Questions are assignable through MasteringGenetics

> **New!** Photos and illustrations have been added throughout the text.

Review Questions

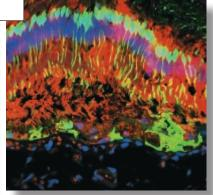
- How do genetically modified organisms compare with organ-isms created through selective breeding?
 Can current GM crops be considered as transgenic or cisgenic?
- 2. Other the test of processing and the approximately 200 GM crop varieties that have been developed, only a few are widely used. What are these varieties, and how prevalent are they?
 4. How does glyphosate work, and how has it been used with GM crops to increase agricultural yields?
 5. Describe the mechanisms by which the Cry proteins from *Bacillus thuringtensis* act as insecticides.

Discussion Questions

What are the laws regulating the development, approval, and use of GM foods in your region and nationally?
 Do you think that foods containing GM ingredients should be labeled as such? What would be the advantages and disadvan-tages to such a strategy?







NEW!

Evolving Concept of the Gene sections,

integrated in key chapters, highlight how scientists' understanding of the gene has changed over time.

Chapters 3, 4, 5, 6, 10, 12, 14, 16, 21

EVOLVING CONCEPT OF THE GENE

····· Chapter 10

Based on the model of DNA put forward by Watson and Crick in 1953, the gene was viewed for the first time in molecular terms as a sequence of nucleotides in a DNA helix that encodes genetic information.

····· Chapter 21 ····

EVOLVING CONCEPT OF A GENE

Based on the work of the ENCODE project, we now know that DNA sequences that have previously been thought of as "junk DNA", which do not encode proteins, are nonetheless often transcribed into what we call noncoding RNA (ncRNA). Since the function of some these RNAs is now being determined, we must consider whether the concept of the gene should be expanded to include DNA sequences that encode ncRNAs. At this writing, there is no consensus, but it is important for you to be aware of these current findings as you develop your final interpretation of a gene.

NEW!

Modern Approaches to Understanding Gene

Function feature introduces the impact of modern gene targeting approaches on our understanding of gene function. Each entry explores experimental approaches, analyzes data, and relates to a concept discussed in the chapter.

Includes discussion questions.

MODERN APPROACHES TO UNDERSTANDING GENE FUNCTION

he underlying hypothesis concerning the genetic basis of Down syndrome is that the presence of three copies of chromosome 21 leads to the overexpression of some portion of the genes on that chromosome and that the resulting gene products are responsible for the multiple characteristics associated with the complete phenotype. It is possible that, even though Down syndrome is not caused by a single gene, individual genes may be responsible for specific characteristics making up the syndrome. Elucidation of which even synchrome. Elucidation

Mouse Models of Down Syndrome

of the same content and arrangement of orthologs, genes with similar sequences that are present in different species. One of the earliest models created (Ts16) has an extra copy of mouse chromosome 16, and indeed it displays some, but not all, human Down syndrome characteristica. Therefore Ts16 mice are missing some of the critical orthologs present on Hsa21. Ts16 mice also have extra copies of other genes not present on Hsa21.

Further investigation has established that mouse chromosomes 10 and 17 also contain orthologs for hydrocephalus, accumulation of cerebrospinal fluid in the brain, and a resulting rounded and enlarged cranium. There are no known genes on Hsa21 that are directly associated with hydrocephalus in humans, so this condition is likely caused by expressing multiple copies of several orthologs.

Conclusion:

Research with mouse models has demomtrated that no single gene is responsible for all phenotypes associated with Down syndrome, but instead that overexpression of many genes is necessary to produce the full human syndrome. The creation of new models such as the

Topics include:

- Identifying Mendel's Gene for Regulating White Flower Color in Peas (Ch. 3)
- Drosophila Sxl Gene Induces Female Development (Ch. 7)
- Mouse Models of Down Syndrome (Ch. 8)
- Lethal Knockouts of DNA Ligase Genes (Ch. 11)
- Transposon-Mediated Mutations Reveal Genes Involved in Colorectal Cancer (Ch. 15)
- MicroRNAs Regulate Ovulation in Female Mice (Ch. 17)
- Single-Gene Signaling Mechanism Reveals Secrets to Head Regeneration in Planaria (Ch. 18)
- *RbAp48* and a Potential Molecular Mechanism for Age-Related Memory Loss (Ch.24)

Learn and Practice Problem Solving

Learn problemsolving skills by pausing to complete integrated *Now Solve This* problems.

NOW SOLVE THIS

13–3 The following represent deoxyribonucleotide sequences in the template strand of DNA:

Sequence 1:	5'-CTTTTTTGCCAT-3'
Sequence 2:	5'-ACATCAATAACT-3'
Sequence 3:	5'-TACAAGGGTTCT-3'

- (a) For each strand, determine the mRNA sequence that would be derived from transcription.
- (b) Using Figure 13-7, determine the amino acid sequence that is encoded by these mRNAs.
- (c) For Sequence 1, what is the sequence of the partner DNA strand?

HINT: This problem asks you to consider the outcome of the transfer of complementary information from DNA to RNA and to determine the amino acids encoded by this information. The key to its solution is to remember that in RNA, uracil is complementary to adenine, and that while DNA stores genetic information in the cell, the code that is translated is contained in the RNA complementary to the template strand of DNA making up a gene.

Apply problem-solving strategies by studying hints, and checking your work against the Answers Appendix.

INSIGHTS AND SOLUTIONS

As a student, you will be acked to demonstrate your knowledge frammission genericie by solving writen one problem. Success at this task requires not only comprehension of theory but also its polyclastion to more practical genetic its tutations. Most students ind problem solving in genetics to be both challenging and rewarding. This section is designed to pravide basic insights into the reasoning essential to this process.

symbols and earthe each symbol precisely; and (); Condool and apply a specific theoringue to solve the problem. The first two steps are the most critical. The third step is largely mechanical. The simplest problems state all necessary information about a P; generation and alsy to to find the expected ratios of the F; and F; genotypes and/or phenotypes. Always follow these steps when you cancounter this type of problem: () Determine insofar as possible the genotypes of the indi-

(b) Determine what gametes may be formed by the P₁ parents. (c) Recombine the gametes by the Punnett square or the forked-line method, or if the situation is very simple, by impection. From the gamotypes of the F₁ generation, determine the phenotypes. Read the F₁ phenotypes. (d) Remet the neurosci to obtain information about the E.

generation. Determining the genotypes from the given information requires that you and/eration/solution theory of manufaction of the second second second second second second locale. Biolec, cancer year plack holy in "proceedings when home-gypus. The normal wild oper color is described a gray of Mark 1- phoentypic rules in practical whom a back/munit is creased to gray make whose future rule back? The second second second second second second second mance and recessiveness, as well as the principle of segargumatic and presents in the second second second second and presents in these lens in one logical approach to solving this problem. Mendel found that full pea pools are dominant over constricted pools, while cound seeds are dominant over wrinkled seeds. One of his crosses was between full, round plants and countricted, wrinkled plants. From this cross, he obtained an F, generation that was all full and round. In the F; generation, Mendel obtained his classics 3-33. Tainto Linng this information, determine the expected F; and F; results of wrinkled plants. Solution: First, assign gene symbols to each pair of the

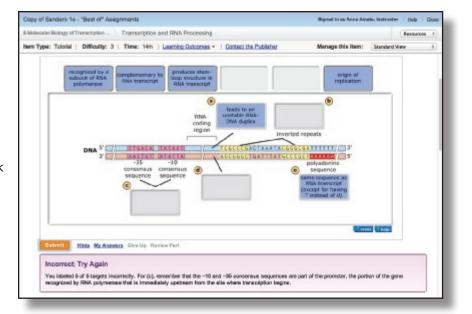
contrasting traits. Use the lowercase first letter of each recessive trait to designate that trait, and use the same letter in uppercase to designate the dominant trait. Thus, C and c indicate thil and constricted pods, respectively, and W and w indicate the round and wrinkled phenotypes, respectively. Determine the genotypes of the P₁ generation, form the gametes, combine them in the F₁ generation, and read off

You can immediately see that the F₀ generation expresses both dominant phenotypes and is between years of the gene pairs. Thus, you expect that the F₀ generation will out anywey, jour to confirm this expectations, using the forked-line method. Both gene pairs are heteroxypus and can be expected to assort independently, so we can predict the F₀ outcomes from each gene pair separately and then proceed with the forked-line method. The F₀ offspring should exhibit the individual traits in the following propenditors:

Strengthen your problemsolving strategies by studying the step-by-step solutions and rationales modeled in *Insights and Solutions*.

MasteringGenetics[™]

MasteringGenetics helps students master key genetics concepts while reinforcing problem solving skills with hints and feedback specific to their misconceptions.




Tutorial topics include:


- Pedigree analysis
- Sex linkage
- Gene interactions
- DNA replication
- RNA processing
- Genomics

"How Do We

Know?" questions ask students to identify and examine the experimental basis underlying important concepts.



Questions ask students to check their understanding of Key Concepts.



Extra-Spicy Problems

challenge students to solve complex problems, many based on data derived from primary genetics literature.

MasteringGenetics[™]

NEW! 140 Additional Practice Problems offer

more opportunities to develop problem solving skills. These questions appear only in MasteringGenetics, and they include targeted wrong answer feedback to help students learn from their mistakes.

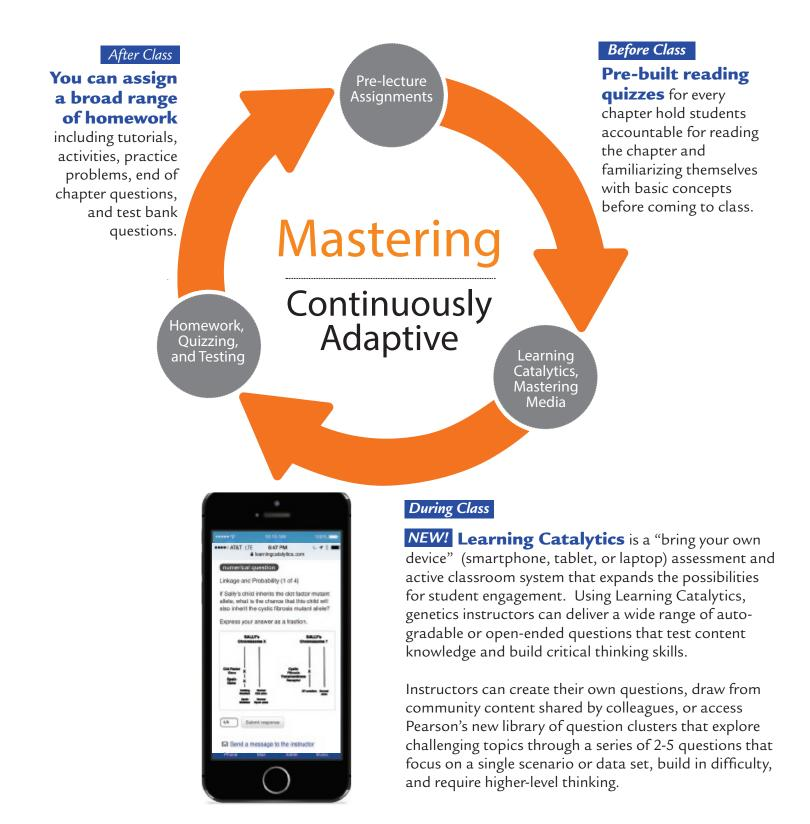
	Halley's parents Heavy's parents	
	a states Herry b	
	000000000000000000000000000000000000000	
Hazel e	Hank d Carl f g Hallo	
-		
OLO		
	Howay	
TA	termine and in the local ways and the second site and the local and limits like by the second	-
Haza's breader	becoming a cacker apartial breader. You are considering breading the male dog from Habel and Hank's litter (e) with one of the unaffected lemale dags from Halley are confirmed that site is not a carrier of the game for RPK deficiency.	and
What is the probabil	ty that their effecting will be centers of this decoder?	
Екрнов укиг отон	er as a heetlen jouangele: 340,	
1.8		
Salarait	Mulanaesh Siler.Ro	
		_

Prepare students for the challenging problems they will see on tests and exams: question types include sorting, labeling, entering numerical information, multiple choice, and fill-in-theblank.

Complete the **Problems and Discussion Questions** at the end of each chapter. 90% of questions are now available in MasteringGenetics

Succeed with MasteringGenetics

MasteringGenetics is a powerful online learning and assessment system proven to help students learn problem-solving skills. You'll find activities for use **before class, during class, and after class.**



Preface 28

PART ONE GENES, CHROMOSOMES, AND HEREDITY

1 Introduction to Genetics 35

1.1 Genetics Has a Rich and Interesting History *36* 1600-1850: The Dawn of Modern Biology *36* Charles Darwin and Evolution *37*

1.2 Genetics Progressed from Mendel to DNA in Less Than a Century 37

Mendel's Work on Transmission of Traits 37 The Chromosome Theory of Inheritance: Uniting Mendel and Meiosis 38

Genetic Variation 38

The Search for the Chemical Nature of Genes: DNA or Protein? *39*

 1.3 Discovery of the Double Helix Launched the Era of Molecular Genetics 39 The Structure of DNA and RNA 40 Gene Expression: From DNA to Phenotype 40 Proteins and Biological Function 41

Linking Genotype to Phenotype: Sickle-Cell Anemia 41

1.4 Development of Recombinant DNA Technology Began the Era of DNA Cloning 42

1.5 The Impact of Biotechnology Is Continually Expanding 42 Plants, Animals, and the Food Supply 42

Biotechnology in Genetics and Medicine 43

- 1.6 Genomics, Proteomics, and Bioinformatics Are New and Expanding Fields 43
 Modern Approaches to Understanding Gene Function 44
- **1.7** Genetic Studies Rely on the Use of Model Organisms 44

The Modern Set of Genetic Model Organisms45Model Organisms and Human Diseases45

1.8 We Live in the Age of Genetics 46 The Nobel Prize and Genetics 46 Genetics and Society 46

GENETICS, TECHNOLOGY, AND SOCIETY

The Scientific and Ethical Implications of Modern Genetics 47

EXPLORING GENOMICS

Internet Resources for Learning about Genomics, Bioinformatics, and Proteomics 47

Summary Points 48

CASE STUDY Extending essential ideas of genetics beyond the classroom 49

Problems and Discussion Questions 49

2 Mitosis and Meiosis 50

- 2.1 Cell Structure Is Closely Tied to Genetic Function *51*
- 2.2 Chromosomes Exist in Homologous Pairs in Diploid Organisms 53

2.3 Mitosis Partitions Chromosomes into Dividing Cells 55 Interphase and the Cell Cycle 55 Prophase 56 Prometaphase and Metaphase 58 Anaphase 58 Telophase 59

Cell-Cycle Regulation and Checkpoints 59



- 2.4 Meiosis Reduces the Chromosome Number from Diploid to Haploid in Germ Cells and Spores 60 An Overview of Meiosis 60 The First Meiotic Division: Prophase 1 62 Metaphase, Anaphase, and Telophase 1 63 The Second Meiotic Division 63
- 2.5 The Development of Gametes Varies in Spermatogenesis Compared to Oogenesis 65
- 2.6 Meiosis Is Critical to Sexual Reproduction in All Diploid Organisms 67
- 2.7 Electron Microscopy Has Revealed the Physical Structure of Mitotic and Meiotic Chromosomes 67

EXPLORING GENOMICS

PubMed: Exploring and Retrieving Biomedical Literature 69

CASE STUDY Timing is everything 69

Summary Points 69

Insights and Solutions 70

Problems and Discussion Questions 71

3 Mendelian Genetics 74

- **3.1** Mendel Used a Model Experimental Approach to Study Patterns of Inheritance 75
- 3.2 The Monohybrid Cross Reveals How One Trait Is Transmitted from Generation to Generation 76

Mendel's First Three Postulates76Modern Genetic Terminology77Mendel's Analytical Approach77Punnett Squares78The Testcross: One Character79

3.3 Mendel's Dihybrid Cross Generated a Unique F₂ Ratio 80

> Mendel's Fourth Postulate: Independent Assortment 80 The Testcross: Two Characters 81

MODERN APPROACHES TO UNDERSTANDING GENE FUNCTION

Identifying Mendel's Gene for Regulating White Flower Color in Peas 83

3.4 The Trihybrid Cross Demonstrates That Mendel's Principles Apply to Inheritance of Multiple Traits 83

The Forked-Line Method, or Branch Diagram 84

3.5 Mendel's Work Was Rediscovered in the Early Twentieth Century 85 The Chromosomal Theory of Inheritance 86

Unit Factors, Genes, and Homologous Chromosomes 86

Evolving Concept of a Gene 88

- **3.6** Independent Assortment Leads to Extensive Genetic Variation 88
- **3.7 Laws of Probability Help to Explain Genetic Events** 88 The Binomial Theorem 89
- **3.8** Chi-Square Analysis Evaluates the Influence of Chance on Genetic Data 90 Chi-Square Calculations and the Null Hypothesis 90 Interpreting Probability Values 91
- **3.9** Pedigrees Reveal Patterns of Inheritance of Human Traits 93 Pedigree Conventions 93 Pedigree Analysis 94

3.10 Mutant Phenotypes Have Been

Examined at the Molecular Level 95

How Mendel's Peas Become Wrinkled: A Molecular Explanation 95

Tay—Sachs Disease: The Molecular Basis of a Recessive Disorder in Humans 96

EXPLORING GENOMICS

Online Mendelian Inheritance in Man 96

CASE STUDY To test or not to test 97

Summary Points 97

Insights and Solutions 98

Problems and Discussion Questions 100

4 Extensions of Mendelian Genetics 104

- 4.1 Alleles Alter Phenotypes in Different Ways 105
- 4.2 Geneticists Use a Variety of Symbols for Alleles 106
- 4.3 Neither Allele Is Dominant in Incomplete, or Partial, Dominance 106
- 4.4 In Codominance, the Influence of Both Alleles in a Heterozygote Is Clearly Evident 107
- **4.5** Multiple Alleles of a Gene May Exist in a Population 108 The ABO Blood Groups 108 The A and B Antigens 108

13



The Bombay Phenotype 109 The *white* Locus in *Drosophila* 110

- **4.6 Lethal Alleles Represent Essential Genes** 110 The Molecular Basis of Dominance, Recessiveness, and Lethality: The *agouti* Gene 111
- 4.7 Combinations of Two Gene Pairs with Two Modes of Inheritance Modify the 9:3:3:1 Ratio 112

Evolving Concept of a Gene 112

- **4.8** Phenotypes Are Often Affected by More Than One Gene 113 Epistasis 114 Novel Phenotypes 117 Other Modified Dihybrid Ratios 119
- **4.9** Complementation Analysis Can Determine if Two Mutations Causing a Similar Phenotype Are Alleles of the Same Gene 119
- 4.10 Expression of a Single Gene May Have Multiple Effects 120
- 4.11 X-Linkage Describes Genes on the X Chromosome 121 X-Linkage in Drosophila 121 X-Linkage in Humans 122
- 4.12 In Sex-Limited and Sex-Influenced Inheritance, an Individual's Sex Influences the Phenotype 123
- **4.13** Genetic Background and the Environment May Alter Phenotypic Expression 124

Penetrance and Expressivity 125 Genetic Background: Position Effects 125 Temperature Effects—An Introduction to Conditional Mutations 125 Nutritional Effects 126 Onset of Genetic Expression 127 Genetic Anticipation 127 Genomic (Parental) Imprinting and Gene Silencing 127

GENETICS, TECHNOLOGY, AND SOCIETY Improving the Genetic Fate of Purebred Dogs 128

CASE STUDY But he isn't deaf 129 Summary Points 130 Insights and Solutions 130 Problems and Discussion Questions 132

5 Chromosome Mapping in Eukaryotes 138

- 5.1 Genes Linked on the Same Chromosome Segregate Together 139 The Linkage Ratio 140
- 5.2 Crossing Over Serves as the Basis for Determining the Distance between Genes in Chromosome Mapping 142 Morgan and Crossing Over 142 Sturtevant and Mapping 142 Single Crossovers 144
- 5.3 Determining the Gene Sequence during Mapping Requires the Analysis of Multiple Crossovers 145 Multiple Exchanges 145 Three-Point Mapping in Drosophila 146 Determining the Gene Sequence 148 A Mapping Problem in Maize 150
- 5.4 As the Distance between Two Genes Increases, Mapping Estimates Become More Inaccurate 153
 Interference and the Coefficient of Coincidence 153
- 5.5 Drosophila Genes Have Been Extensively Mapped 154

Evolving Concept of a Gene 154

- 5.6 Lod Score Analysis and Somatic Cell Hybridization Were Historically Important in Creating Human Chromosome Maps 155
- 5.7 Chromosome Mapping Is Now Possible Using DNA Markers and Annotated Computer Databases 157
- 5.8 Crossing Over Involves a Physical Exchange between Chromatids 158
- 5.9 Exchanges Also Occur between Sister Chromatids during Mitosis 159

CONTENTS

5.10 Did Mendel Encounter Linkage? 160

Why Didn't Gregor Mendel Find Linkage 160

EXPLORING GENOMICS Human Chromosome Maps on the Internet 161

CASE STUDY Links to autism 161

Summary Points 162

Insights and Solutions 162

Problems and Discussion Questions 164

6 Genetic Analysis and Mapping in Bacteria and Bacteriophages 168

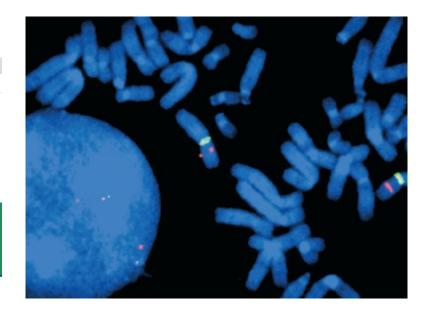
6.1 Bacteria Mutate Spontaneously and Grow at an Exponential Rate 169

- 6.2 Genetic Recombination Occurs in Bacteria 170 Conjugation in Bacteria: The Discovery of F⁺ and F⁻ Strains 170 Hfr Bacteria and Chromosome Mapping 172 Recombination in F⁺ × F⁻ Matings: A Reexamination 175 The F' State and Merozygotes 175
- 6.3 Rec Proteins Are Essential to Bacterial Recombination 177
- 6.4 The F Factor Is an Example of a Plasmid 178
- 6.5 Transformation Is a Second Process Leading to Genetic Recombination in Bacteria 179 The Transformation Process 179 Transformation and Linked Genes 180
- 6.6 Bacteriophages Are Bacterial Viruses 180 Phage T4: Structure and Life Cycle 181 The Plaque Assay 181 Lysogeny 183
- 6.7 Transduction Is Virus-Mediated Bacterial DNA Transfer 183

The Lederberg-Zinder Experiment183The Nature of Transduction184Transduction and Mapping185

- 6.8 Bacteriophages Undergo Intergenic Recombination 185 Bacteriophage Mutations 185 Mapping in Bacteriophages 186
- 6.9 Intragenic Recombination Occurs in Phage T4 187

The *rll* Locus of Phage T4 187 Complementation by *rll* Mutations 188 Recombinational Analysis 188



Deletion Testing of the *rll* Locus 189 The *rll* Gene Map 190 Evolving Concept of a Gene 190

GENETICS, TECHNOLOGY, AND SOCIETY From Cholera Genes to Edible Vaccines 192

CASE STUDY To treat or not to treat 193 Summary Points 193 Insights and Solutions 193 Problems and Discussion Questions 195

7 Sex Determination and Sex Chromosomes 198

- **7.1 Life Cycles Depend on Sexual Differentiation** 199 Chlamydomonas 199 Zea mays 199 Caenorhabditis elegans 201
- **7.2** X and Y Chromosomes Were First Linked to Sex Determination Early in the Twentieth Century 202
- 7.3 The Y Chromosome Determines Maleness in Humans 203
 Klinefelter and Turner Syndromes 204
 47,XXX Syndrome 205
 47,XYY Condition 205
 Sexual Differentiation in Humans 206
 The Y Chromosome and Male Development 206
- 7.4 The Ratio of Males to Females in Humans Is Not 1.0 208

14

15

- 7.5 Dosage Compensation Prevents Excessive Expression of X-Linked Genes in Mammals 209 Barr Bodies 209 The Lyon Hypothesis 210 The Mechanism of Inactivation 211
- 7.6 The Ratio of X Chromosomes to Sets of Autosomes Determines Sex in Drosophila 213
 Dosage Compensation in Drosophila 214

MODERN APPROACHES TO UNDERSTANDING GENE FUNCTION

Drosophila Sxl Gene Induces Female Development 215

Drosophila Mosaics 216

7.7 Temperature Variation Controls Sex Determination in Reptiles 216

> GENETICS, TECHNOLOGY, AND SOCIETY A Question of Gender: Sex Selection in Humans 218

CASE STUDY Doggone it! 219

Summary Points 219

Insights and Solutions 219

Problems and Discussion Questions 220

8 Chromosome Mutations: Variation in Number and Arrangement 222

- 8.1 Variation in Chromosome Number: Terminology and Origin 223
- 8.2 Monosomy and Trisomy Result in a Variety of Phenotypic Effects 223

Monosomy 223 Trisomy 224 Down Syndrome: Trisomy 21 225 The Down Syndrome Critical Region (DSCR) 226

MODERN APPROACHES TO UNDERSTANDING GENE FUNCTION Mouse Models of Down Syndrome 226

The Origin of the Extra 21st Chromosome in Down Syndrome 227 Human Aneuploidy 229

8.3 Polyploidy, in Which More Than Two Haploid Sets of Chromosomes Are Present, Is Prevalent in Plants 229

Autopolyploidy230Allopolyploidy231Endopolyploidy232

8.4	Variation Occurs in the Composition and Arrangement of Chromosomes 233		
8.5	A Deletion Is a Missing Region of a Chromosome 234 Cri du Chat Syndrome in Humans 234		
8.6	A Duplication Is a Repeated Segment		
	of a Chromosome 235		
	Gene Redundancy and Amplification—Ribosomal RNA Genes 235		
	The Bar Mutation in Drosophila 236		
	The Role of Gene Duplication in Evolution 236		
	Duplications at the Molecular Level: Copy Number Variants (CNVs) 237		
8.7	Inversions Rearrange the Linear Gene		
	Sequence 237		
	Consequences of Inversions during Gamete Formation 238		
	Evolutionary Advantages of Inversions 239		
8.8	Translocations Alter the Location of		
	Chromosomal Segments in the Genome 239		

Translocations in Humans: Familial Down Syndrome 240

8.9 Fragile Sites in Human Chromosomes Are Susceptible to Breakage 241 Fragile-X Syndrome 241

The Link between Fragile Sites and Cancer 242

GENETICS, TECHNOLOGY, AND SOCIETY Down Syndrome and Prenatal Testing—The New Eugenics? 243

CASE STUDY Fish tales 244 Summary Points 244 Insights and Solutions 244 Problems and Discussion Questions 245

9 Extranuclear Inheritance 248

9.1 Organelle Heredity Involves DNA in Chloroplasts and Mitochondria 249

Chloroplasts: Variegation in Four O'Clock Plants 249

Chloroplast Mutations in *Chlamydomonas* 249 Mitochondrial Mutations: Early Studies in *Neurospora* and Yeast 250

9.2 Knowledge of Mitochondrial and Chloroplast DNA Helps Explain Organelle Heredity 252

Organelle DNA and the Endosymbiotic Theory 252 Molecular Organization and Gene Products of Chloroplast DNA 253



Molecular Organization and Gene Products of Mitochondrial DNA 254

9.3 Mutations in Mitochondrial DNA Cause Human Disorders 255

> Mitochondria, Human Health, and Aging 256 Future Prevention of the Transmission of mtDNA-Based Disorders 257

9.4 In Maternal Effect, the Maternal Genotype Has a Strong Influence during Early Development 258 Lymnaea Coiling 258

Embryonic Development in Drosophila 259

GENETICS, TECHNOLOGY, AND SOCIETY

Mitochondrial DNA and the Mystery of the Romanovs 260

CASE STUDY A twin difference 261

Summary Points 262

Insights and Solutions 262

Problems and Discussion Questions 262

PART TWO

DNA: STRUCTURE, REPLICATION, AND VARIATION

10 DNA Structure and Analysis 265

- **10.1** The Genetic Material Must Exhibit Four Characteristics 266
- **10.2** Until 1944, Observations Favored Protein as the Genetic Material 266

10.3 Evidence Favoring DNA as the Genetic Material Was First Obtained during the Study of Bacteria and Bacteriophages 267

Transformation: Early Studies 267
Transformation: The Avery, MacLeod, and McCarty Experiment 268
The Hershey-Chase Experiment 270
Transfection Experiments 271

10.4 Indirect and Direct Evidence Supports the Concept that DNA Is the Genetic Material in Eukaryotes 273

Indirect Evidence: Distribution of DNA 273 Indirect Evidence: Mutagenesis 273 Direct Evidence: Recombinant DNA Studies 273

- **10.5** RNA Serves as the Genetic Material in Some Viruses 274
- **10.6** Knowledge of Nucleic Acid Chemistry Is Essential to the Understanding of DNA Structure 274

Nucleotides: Building Blocks of Nucleic Acids274Nucleoside Diphosphates and Triphosphates276Polynucleotides276

10.7 The Structure of DNA Holds the Key to Understanding Its Function 277

Base-Composition Studies278X-Ray Diffraction Analysis279The Watson-Crick Model279

- Molecular Structure of Nucleic Acids: A Structure for Deoxyribose Nucleic Acid 282
- Evolving Concept of a Gene 283

10.8 Alternative Forms of DNA Exist 283

10.9 The Structure of RNA Is Chemically Similar to DNA, but Single Stranded 284

10.10 Many Analytical Techniques Have Been Useful during the Investigation of DNA and RNA 285

Absorption of Ultraviolet Light 285 Denaturation and Renaturation of Nucleic Acids 285 Molecular Hybridization 286 Fluorescent *in situ* Hybridization (FISH) 286 Reassociation Kinetics and Repetitive DNA 287 Electrophoresis of Nucleic Acids 288

EXPLORING GENOMICS

Introduction to Bioinformatics: BLAST 289

CASE STUDY Zigs and zags of the smallpox virus 290 Summary Points 290 Insights and Solutions 291

Problems and Discussion Questions 292

11 DNA Replication and Recombination 295

11.1 DNA Is Reproduced by Semiconservative Replication 296

The Meselson-Stahl Experiment297Semiconservative Replication in Eukaryotes298Origins, Forks, and Units of Replication299

11.2 DNA Synthesis in Bacteria Involves Five Polymerases, as Well as Other Enzymes 300

DNA Polymerase I 300 DNA Polymerase II, III, IV, and V 301 The DNA Pol III Holoenzyme 302

11.3 Many Complex Issues Must Be Resolved during DNA Replication 303

Unwinding the DNA Helix 303 Initiation of DNA Synthesis Using an RNA Primer 304

Continuous and Discontinuous DNA Synthesis *304*

Concurrent Synthesis Occurs on the Leading and Lagging Strands 305

Proofreading and Error Correction Occurs during DNA Replication 306

11.4 A Coherent Model Summarizes DNA Replication 306

11.5 Replication Is Controlled by a Variety of Genes 307

MODERN APPROACHES TO UNDERSTANDING GENE FUNCTION Lethal Knockouts of DNA Ligase Genes 307

11.6 Eukaryotic DNA Replication Is Similar to Replication in Prokaryotes, but Is More Complex 309

Initiation at Multiple Replication Origins 309 Multiple Eukaryotic DNA Polymerases 310 Replication through Chromatin 310

11.7 The Ends of Linear Chromosomes Are Problematic during Replication 311 Telomere Structure 311 Replication at the Telomere 311

11.8 DNA Recombination, Like DNA Replication, Is Directed by Specific Enzymes 313

Models of Homologous Recombination 313 Enzymes and Proteins Involved in Homologous Recombination 315

Gene Conversion, a Consequence of Homologous Recombination 315 GENETICS, TECHNOLOGY, AND SOCIETY Telomeres: The Key to Immortality? 317

CASE STUDY At loose ends 318 Summary Points 318 Insights and Solutions 318 Problems and Discussion Questions 319

12 DNA Organization in Chromosomes 322

- 12.1 Viral and Bacterial Chromosomes Are Relatively Simple DNA Molecules 323
- **12.2** Supercoiling Facilitates Compaction of the DNA of Viral and Bacterial Chromosomes 324
- 12.3 Specialized Chromosomes Reveal Variations in the Organization of DNA 326
 Polytene Chromosomes 326
 Lampbrush Chromosomes 327

12.4 DNA Is Organized into Chromatin in Eukaryotes 328 Chromatin Structure and Nucleosomes 328 Chromatin Remodeling 330 Heterochromatin 332

12.5 Chromosome Banding Differentiates Regions along the Mitotic Chromosome 332

12.6 Eukaryotic Genomes Demonstrate Complex Sequence Organization Characterized by Repetitive DNA 334

Satellite DNA 334 Centromeric DNA Sequences 335 Middle Repetitive Sequences: VNTRs and STRs 335 Repetitive Transposed Sequences: SINEs and LINEs 336 Middle Repetitive Multiple-Copy Genes 336

12.7 The Vast Majority of a Eukaryotic Genome Does Not Encode Functional Genes 336

EXPLORING GENOMICS

Database of Genomic Variants: Structural Variations in the Human Genome 337

CASE STUDY Art inspires learning 338 Summary Points 338

Insights and Solutions 338

Problems and Discussion Questions 339

PART THREE

GENE EXPRESSION, REGULATION, AND DEVELOPMENT

13 The Genetic Code and Transcription 342

- **13.1** The Genetic Code Uses Ribonucleotide Bases as "Letters" 343
- **13.2 Early Studies Established the Basic Operational Patterns of the Code** 343 The Triplet Nature of the Code 344

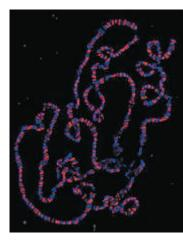
The Nonoverlapping Nature of the Code 344 The Commaless and Degenerate Nature of the Code 345

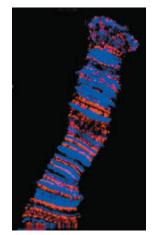
13.3 Studies by Nirenberg, Matthaei, and Others Led to Deciphering of the Code 345

Synthesizing Polypeptides in a Cell-Free System 345 Homopolymer Codes 346 Mixed Copolymers 346 The Triplet-Binding Assay 347 Repeating Copolymers 349

13.4 The Coding Dictionary Reveals Several Interesting Patterns among the 64 Codons 350 Degeneracy and the Wobble Hypothesis 350 The Ordered Nature of the Code 351 Initiation, Termination, and Suppression 351

- 13.5 The Genetic Code Has Been Confirmed in Studies of Phage MS2 352
- **13.6 The Genetic Code Is Nearly Universal** 352
- **13.7 Different Initiation Points Create Overlapping** Genes 353
- **13.8 Transcription Synthesizes RNA on a DNA Template** 354





- **13.9** Studies with Bacteria and Phages Provided Evidence for the Existence of mRNA 354
- **13.10 RNA Polymerase Directs RNA Synthesis** 355 Promoters, Template Binding, and the σ Subunit 356 Initiation, Elongation, and Termination of RNA Synthesis 357
- **13.11** Transcription in Eukaryotes Differs from Prokaryotic Transcription in Several Ways 357

Initiation of Transcription in Eukaryotes 358 Recent Discoveries Concerning RNA Polymerase Function 359 Processing Eukaryotic RNA: Caps and

13.12 The Coding Regions of Eukaryotic Genes Are Interrupted by Intervening Sequences Called Introns 360

Splicing Mechanisms: Self-Splicing RNAs362Splicing Mechanisms: The Spliceosome362

Evolving Concept of a Gene 363

360

Tails

- **13.13** RNA Editing May Modify the Final Transcript 364
- **13.14** Transcription Has Been Visualized by Electron Microscopy 364

CASE STUDY A drug that sometimes works 365 Summary Points 365

GENETICS, TECHNOLOGY, AND SOCIETY Fighting Disease with Antisense Therapeutics 366

Insights and Solutions 367

Problems and Discussion Questions 367

14 Translation and Proteins 371

- 14.1 Translation of mRNA Depends on Ribosomes and Transfer RNAs 371
 Ribosomal Structure 372
 tRNA Structure 373
 Charging tRNA 374
- 14.2 Translation of mRNA Can Be Divided into Three Steps 375
 Initiation 376
 Elongation 376
 Termination 378
 Polyribosomes 378
- 14.3 High-Resolution Studies Have Revealed Many Details about the Functional Prokaryotic Ribosome 379

19

- 14.4 Translation Is More Complex in Eukaryotes 380
- 14.5 The Initial Insight That Proteins Are Important in Heredity Was Provided by the Study of Inborn Errors of Metabolism 381 Phenylketonuria 382
- **14.6** Studies of *Neurospora* Led to the One-Gene:One-Enzyme Hypothesis 382

Analysis of *Neurospora* Mutants by Beadle and Tatum 382 Genes and Enzymes: Analysis of Biochemical Pathways 384

 14.7 Studies of Human Hemoglobin Established That One Gene Encodes One Polypeptide 385 Sickle-Cell Anemia 385 Human Hemoglobins 387

Evolving Concept of the Gene 387

- **14.8** The Nucleotide Sequence of a Gene and the Amino Acid Sequence of the Corresponding Protein Exhibit Colinearity 387
- 14.9 Variation in Protein Structure Provides the Basis of Biological Diversity 388
- **14.10 Posttranslational Modification Alters the Final Protein Product** 391 Protein Folding and Misfolding 392

14.11 Proteins Function in Many Diverse Roles 393

14.12 Proteins Are Made Up of One or More Functional

Domains 394

Exon Shuffling *394* The Origin of Protein Domains *395*

EXPLORING GENOMICS

Translation Tools and Swiss-Prot for Studying Protein Sequences 395

CASE STUDY Crippled ribosomes 396

Summary Points 397

Insights and Solutions 397

Problems and Discussion Questions 397

15 Gene Mutation, DNA Repair, and Transposition 401

15.1 Gene Mutations Are Classified in Various Ways 402

Classification Based on Type of Molecular Change 402 Classification Based on Phenotypic Effects 403 Classification Based on Location of Mutation 404

15.2 Mutations Occur Spontaneously and Randomly 404 Spontaneous and Induced

Mutations 404 Spontaneous Mutation Rates in

Humans 405

The Fluctuation Test: Are Mutations Random or Adaptive? 405

15.3 Spontaneous Mutations Arise from Replication Errors and Base Modifications 407

DNA Replication Errors and Slippage 407 Tautomeric Shifts 407 Depurination and Deamination 408 Oxidative Damage 408 Transposable Elements 409

15.4 Induced Mutations Arise from DNA Damage

Caused by Chemicals and Radiation 409 Base Analogs 409 Alkylating, Intercalating, and Adduct-Forming Agents 409 Ultraviolet Light 410 Ionizing Radiation 411

15.5 Single-Gene Mutations Cause a Wide Range of Human Diseases 412

Single Base-Pair Mutations and β-Thalassemia413Mutations Caused by Expandable DNA Repeats413

15.6 Organisms Use DNA Repair Systems to Counteract Mutations 414

Proofreading and Mismatch Repair 414
Postreplication Repair and the SOS Repair System 415
Photoreactivation Repair: Reversal of UV Damage 415
Base and Nucleotide Excision Repair 415
Nucleotide Excision Repair and Xeroderma Pigmentosum in Humans 417
Double-Strand Break Repair in Eukaryotes 418

15.7 The Ames Test Is Used to Assess the Mutagenicity of Compounds 419

15.8 Transposable Elements Move within the Genome and May Create Mutations 420

Insertion Sequences and Bacterial Transposons 420 The Ac–Ds System in Maize 421 Copia and P Elements in Drosophila 422 Transposable Elements in Humans 422

MODERN APPROACHES TO UNDERSTANDING GENE FUNCTION

Transposon-Mediated Mutations Reveal Genes Involved in Colorectal Cancer 423

Transposons, Mutations, and Evolution 424

EXPLORING GENOMICS

Sequence Alignment to Identify a Mutation 425

CASE STUDY Genetic dwarfism 425

Summary Points 426

Insights and Solutions 426

Problems and Discussion Questions 427

16 Regulation of Gene Expression in Prokaryotes 430

- **16.1** Prokaryotes Regulate Gene Expression in Response to Environmental Conditions 431
- 16.2 Lactose Metabolism in E. coli Is Regulated by an Inducible System 431
 Structural Genes 432
 The Discovery of Regulatory Mutations 433
 The Operon Model: Negative Control 433
 Genetic Proof of the Operon Model 433
 - Isolation of the Repressor 435
- **16.3** The Catabolite-Activating Protein (CAP) Exerts Positive Control over the *lac* Operon 436
- 16.4 Crystal Structure Analysis of Repressor Complexes Has Confirmed the Operon Model 438
- 16.5 The Tryptophan (*trp*) Operon in *E. coli* Is a Repressible Gene System 440 Evidence for the *trp* Operon 440
 Evolving Concept of the Gene 440

16.6 Alterations to RNA Secondary Structure Contribute to Prokaryotic Gene Regulation 441 Attenuation 442

Riboswitches 443

- 16.7 The ara Operon Is Controlled by a Regulator Protein That Exerts Both Positive and Negative Control 444
- **CASE STUDY** Food poisoning and bacterial gene expression 445

Summary Points 445

GENETICS, TECHNOLOGY, AND SOCIETY

Quorum Sensing: Social Networking in the Bacterial World 446

Insights and Solutions 447

Problems and Discussion Questions 447

7 Regulation of Gene Expression in Eukaryotes 451

- 17.1 Eukaryotic Gene Regulation Can Occur at Any of the Steps Leading from DNA to Protein Product 452
- **17.2** Eukaryotic Gene Expression Is Influenced by Chromatin Modifications 453

Chromosome Territories and Transcription Factories 453 Open and Closed Chromatin 453 Histone Modifications and Nucleosomal Chromatin Remodeling 454 DNA Methylation 454

17.3 Eukaryotic Transcription Initiation Requires Specific Cis-Acting Sites 455

Promoter Elements 455 Enhancers and Silencers 456

17.4 Eukaryotic Transcription Initiation Is Regulated by Transcription Factors That Bind to Cis-Acting Sites 458

The Human Metallothionein IIA Gene: Multiple Cis-Acting
Elements and Transcription Factors458Functional Domains of Eukaryotic Transcription Factors459

17.5 Activators and Repressors Interact with General Transcription Factors and Affect Chromatin Structure 459

> Formation of the RNA Polymerase II Transcription Initiation Complex 459

Mechanisms of Transcription Activation and Repression 460

17.6 Gene Regulation in a Model Organism: Transcription of the GAL Genes of Yeast 461

17.7 Posttranscriptional Gene Regulation Occurs at Many Steps from RNA Processing to Protein Modification 462

Alternative Splicing of mRNA 463

Alternative Splicing and Human Diseases 464 Sex Determination in *Drosophila*: A Model for Regulation of Alternative Splicing 464 Control of mRNA Stability 466

Translational and Posttranslational Regulation 466

17.8 RNA Silencing Controls Gene Expression in Several Ways 466

The Molecular Mechanisms of RNA-Induced Gene Silencing 467

RNA-Induced Gene Silencing in Biotechnology and Medicine 468

MODERN APPROACHES TO UNDERSTANDING GENE FUNCTION

MicroRNAs Regulate Ovulation in Female Mice 469

20

21



17.9Programmed DNA Rearrangements RegulateExpression of a Small Number of Genes470The Immune System and Antibody Diversity470

Gene Rearrangements in the κ Light-Chain Gene 471

17.10 ENCODE Data Are Transforming Our Concepts

of Eukaryotic Gene Regulation 472 Enhancer and Promoter Elements 472

Transcripts and RNA Processing 473

EXPLORING GENOMICS

Tissue-Specific Gene Expression 473

CASE STUDY A mysterious muscular dystrophy 474

Summary Points 474

Insights and Solutions 475

Problems and Discussion Questions 476

18 Developmental Genetics 479

- **18.1** Differentiated States Develop from Coordinated Programs of Gene Expression 479
- 18.2 Evolutionary Conservation of Developmental Mechanisms Can Be Studied Using Model Organisms 480 Analysis of Developmental Mechanisms 481
- 18.3 Genetic Analysis of Embryonic Development in Drosophila Reveals How the Body Axis of Animals Is Specified 481 Overview of Drosophila Development 481 Genetic Analysis of Embryogenesis 482

18.4 Zygotic Genes Program Segment Formation in Drosophila 484 Gap Genes 484 Pair-Rule Genes 484 Comment Public General 484

Segment Polarity Genes 484 Segmentation Genes in Mice and Humans 485 18.5 Homeotic Selector Genes Specify Body Parts of the Adult 486 Hox Genes in Drosophila 486 Hox Genes and Human Genetic Disorders 488

18.6 Plants Have Evolved Developmental Regulatory

Systems That Parallel Those of Animals489Homeotic Genes in Arabidopsis489Evolutionary Divergence in Homeotic Genes490

18.7 C. elegans Serves as a Model for Cell-Cell Interactions in Development 491

Signaling Pathways in Development 491

MODERN APPROACHES TO UNDERSTANDING GENE FUNCTION

Single-Gene Signaling Mechanism Reveals Secrets to Head Regeneration in Planaria 492

The Notch Signaling Pathway493Overview of C. elegans Development493Genetic Analysis of Vulva Formation494

18.8 Binary Switch Genes and Signaling Pathways Program Genomic Expression 496

The Control of Eye Formation 496

GENETICS, TECHNOLOGY, AND SOCIETY Stem Cell Wars 498

CASE STUDY One foot or another 499

Summary Points 499

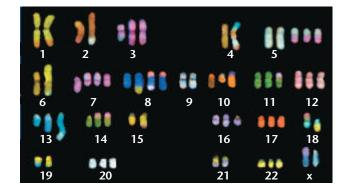
Insights and Solutions 500

Problems and Discussion Questions 500

19 Cancer and Regulation of the Cell Cycle 503

19.1 Cancer Is a Genetic Disease at the Level of

Somatic Cells504What Is Cancer?504The Clonal Origin of Cancer Cells504The Cancer Stem Cell Hypothesis505



Cancer as a Multistep Process, Requiring Multiple Mutations 505

Driver Mutations and Passenger Mutations 506

19.2 Cancer Cells Contain Genetic Defects Affecting Genomic Stability, DNA Repair, and Chromatin Modifications 506

Genomic Instability and Defective DNA Repair 507 Chromatin Modifications and Cancer Epigenetics 508

19.3 Cancer Cells Contain Genetic Defects Affecting Cell-Cycle Regulation 508

The Cell Cycle and Signal Transduction 508 Cell-Cycle Control and Checkpoints 509 Control of Apoptosis 510

19.4 Proto-oncogenes and Tumor-Suppressor Genes Are Altered in Cancer Cells 510

The ras Proto-oncogenes512The p53 Tumor-Suppressor Gene512The RB1 Tumor-Suppressor Gene513

- **19.5** Cancer Cells Metastasize and Invade Other Tissues 515
- **19.6** Predisposition to Some Cancers Can Be Inherited 516
- **19.7** Viruses Contribute to Cancer in Both Humans and Animals 516
- **19.8 Environmental Agents Contribute to Human Cancers** 518

EXPLORING GENOMICS The Cancer Genome Anatomy Project (CGAP) 519

CASE STUDY I thought it was safe 519

Summary Points 519

Insights and Solutions 520

Problems and Discussion Questions 486

PART FOUR GENOMICS

20 Recombinant DNA Technology 523

20.1 Recombinant DNA Technology Began with Two Key Tools: Restriction Enzymes and DNA Cloning

Vectors 524

Restriction Enzymes Cut DNA at Specific Recognition Sequences 524

DNA Vectors Accept and Replicate DNA Molecules to Be Cloned 525
Bacterial Plasmid Vectors 526
Other Types of Cloning Vectors 528
Ti Vectors for Plant Cells 529
Host Cells for Cloning Vectors 529

20.2 DNA Libraries Are Collections of Cloned

Sequences 530

Genomic Libraries 530 Complementary DNA (cDNA) Libraries 530 Specific Genes Can Be Recovered from a Library by Screening 531

20.3 The Polymerase Chain Reaction Is a Powerful Technique for Copying DNA 532

Limitations of PCR 535 Applications of PCR 536

20.4 Molecular Techniques for Analyzing DNA 537 Restriction Mapping 537 Nucleic Acid Blotting 538

20.5 DNA Sequencing Is the Ultimate Way to Characterize DNA Structure at the Molecular Level 541

Sequencing Technologies Have Progressed Rapidly 543 Next-Generation and Third-Generation Sequencing Technologies 543 DNA Sequencing and Genomics 545

20.6 Creating Knockout and Transgenic Organisms for Studying Gene Function 545

Gene Targeting and Knockout Animal Models 545 Making a Transgenic Animal: The Basics 549

EXPLORING GENOMICS

Manipulating Recombinant DNA: Restriction Mapping and Designing PCR Primers 550

CASE STUDY Should we worry about recombinant DNA technology? 551

Summary Points 551

Insights and Solutions 552

Problems and Discussion Questions 552

21 Genomics, Bioinformatics, and Proteomics 556

21.1 Whole-Genome Sequencing Is a Widely Used Method for Sequencing and Assembling Entire Genomes 557

High-Throughput Sequencing and Its Impact on Genomics 558

The Clone-by-Clone Approach 559

Draft Sequences and Checking for Errors 561

22



21.2 DNA Sequence Analysis Relies on Bioinformatics Applications and Genome Databases 561

Annotation to Identify Gene Sequences 562 Hallmark Characteristics of a Gene Sequence Can Be Recognized during Annotation 563

21.3 Genomics Attempts to Identify Potential Functions of Genes and Other Elements in a Genome 565

Predicting Gene and Protein Functions by Sequence Analysis 565

Predicting Function from Structural Analysis of Protein Domains and Motifs 566

Investigators Are Using Genomics Techniques Such as Chromatin Immunoprecipitation to Investigate Aspects of Genome Function and Regulation 566

21.4 The Human Genome Project Revealed Many Important Aspects of Genome Organization in Humans 567

Origins of the Project 568

Major Features of the Human Genome 568

Individual Variations in the Human Genome 569

Accessing the Human Genome Project on the Internet 570

21.5 The "Omics" Revolution Has Created a New Era of Biological Research 572

Stone-Age Genomics 572

After the HGP: What Is Next? 573

Alter the FIGE. What is Next: 575

Personal Genome Projects and Personal Genomics 573

Exome Sequencing 575 Encyclopedia of DNA Elements (ENCODE) Project 575

Evolving Concept of a Gene 576

The Human Microbiome Project 576

No Genome Left Behind and the Genome 10K Plan 577

21.6 Comparative Genomics Analyzes and Compares Genomes from Different Organisms 578

Prokaryotic and Eukaryotic Genomes Display Common Structural and Functional Features and Important Differences 578 Comparative Genomics Provides Novel Information about the Genomes of Model Organisms and the Human Genome 580
The Sea Urchin Genome 580
The Dog Genome 581
The Chimpanzee Genome 581
The Rhesus Monkey Genome 582
The Neanderthal Genome and Modern Humans 582

- 21.7 Comparative Genomics Is Useful for Studying the Evolution and Function of Multigene Families 583
- 21.8 Metagenomics Applies Genomics Techniques to Environmental Samples 585
- **21.9 Transcriptome Analysis Reveals Profiles of Expressed Genes in Cells and Tissues** 587 Microarray Analysis 587

21.10 Proteomics Identifies and Analyzes the Protein Composition of Cells 590

Reconciling the Number of Genes and the Number of Proteins Expressed by a Cell or Tissue 590

- Proteomics Technologies: Two-Dimensional Gel Electrophoresis for Separating Proteins 591
- Proteomics Technologies: Mass Spectrometry for Protein Identification 592
- Identification of Collagen in *Tyrannosaurus rex* and *Mammut americanum* Fossils 595

21.11 Systems Biology Is an Integrated Approach to Studying Interactions of All Components of an Organism's Cells 596

EXPLORING GENOMICS

Contigs, Shotgun Sequencing, and Comparative Genomics 598

CASE STUDY Your microbiome may be a risk factor for disease 599

Summary Points 599

Insights and Solutions 600

Problems and Discussion Questions 600

22 Applications and Ethics of Genetic Engineering and Biotechnology 603

22.1 Genetically Engineered Organisms Synthesize a Wide Range of Biological and Pharmaceutical Products 604

Insulin Production in Bacteria 604

Transgenic Animal Hosts and Pharmaceutical Products 605

CONTENTS

Recombinant DNA Approaches for Vaccine Production 607 Vaccine Proteins Can Be Produced by Plants 607 DNA-Based Vaccines 607

- **22.2** Genetic Engineering of Plants Has Revolutionized Agriculture 608
- 22.3 Transgenic Animals Serve Important Roles In Biotechnology 609

Examples of Transgenic Animals 609

22.4 Synthetic Genomes and the Emergence of Synthetic Biology 610

> How Simple Can a Genome Be? 610 Transplantation of a Synthetic Genome 611 Synthetic Biology for Bioengineering Applications 613

22.5 Genetic Engineering and Genomics Are Transforming Medical Diagnosis 614

Prenatal Genetic Testing 614 Genetic Tests Based on Restriction Enzyme Analysis 616

Genetic Testing Using Allele-Specific Oligonucleotides *617*

Genetic Testing Using DNA Microarrays and Genome Scans 619

Genetic Analysis Using Gene-Expression Microarrays 621 Application of Microarrays for Gene Expression and

Genotype Analysis of Pathogens 623

- 22.6 Genetic Analysis by Individual Genome Sequencing 625
- **22.7** Genome-Wide Association Studies Identify Genome Variations That Contribute to Disease 626
- **22.8** Genomics Leads to New, More Targeted Medical Treatment Including Personalized Medicine 627 Pharmacogenomics and Rational Drug Design 627 Gene Therapy 629

22.9 Genetic Engineering, Genomics, and Biotechnology Create Ethical, Social, and Legal Questions 629

Genetic Testing and Ethical Dilemmas 629

Direct-to-Consumer Genetic Testing and Regulating the Genetic Test Providers 630

DNA and Gene Patents 631

- Whole Genome Sequence Analysis Presents Many Questions of Ethics 632
- Preconception Testing, Destiny Predictions, and Baby-Predicting Patents 632
- Patents and Synthetic Biology 632

GENETICS, TECHNOLOGY, AND SOCIETY

Privacy and Anonymity in the Era of Genomic Big Data 633

CASE STUDY Cancer-killing bacteria 634 Summary Points 634 Insights and Solutions 634 Problems and Discussion Questions 635

PART FIVE GENETICS OF ORGANISMS AND POPULATIONS

23 Quantitative Genetics and Multifactorial Traits 638

- 23.1 Not All Polygenic Traits Show Continuous Variation 639
- **23.2** Quantitative Traits Can Be Explained in Mendelian Terms 639

The Multiple-Gene Hypothesis for Quantitative Inheritance 639 Additive Alleles: The Basis of Continuous Variation 640 Calculating the Number of Polygenes 641

23.3 The Study of Polygenic Traits Relies on Statistical

Analysis 642 The Mean 642 Variance 643 Standard Deviation 643 Standard Error of the Mean 643 Covariance and Correlation Coefficient 643 Analysis of a Quantitative Character 644

23.4 Heritability Values Estimate the Genetic Contribution to Phenotypic Variability 645 Broad-Sense Heritability 646 Narrow-Sense Heritability 646 Artificial Selection 647

- 23.5 Twin Studies Allow an Estimation of Heritability in Humans 648
 Twin Studies Have Several Limitations 649
- **23.6** Quantitative Trait Loci Are Useful in Studying Multifactorial Phenotypes 650 Expression QTLs (eQTLs) and Genetic Disorders 652

GENETICS, TECHNOLOGY, AND SOCIETY The Green Revolution Revisited: Genetic Research with Rice 653

CASE STUDY A genetic flip of the coin 654 Summary Points 654 Insights and Solutions 654 Problems and Discussion Questions 655

24

25

24 Neurogenetics 659

- 24.1 The Central Nervous System Receives SensoryInput and Generates Behavioral Responses660Organization of Cells in the Central Nervous System660Synapses Transfer Information between Neurons661
- 24.2 Identification of Genes Involved in Transmission of Nerve Impulses 662
- 24.3 Synapses Are Involved in Many Human Behavioral Disorders 664

A Defect in Neurotransmitter Breakdown 664 Fragile-X Syndrome and Synapses 665

24.4 Animal Models Play an Important Role in the Study of Huntington Disease and Learning Behavior 666

> Huntington Disease Is a Neurodegenerative Behavioral Disorder 666

A Transgenic Mouse Model of Huntington Disease 667 Mechanism of Huntington Disease 667

Treatment Strategies for Huntington Disease 668

Drosophila as an Animal Model for Learning and Memory 669

Dissecting the Mechanisms and Neural Pathways in Learning 669

Drosophila Is an Effective Model for Learning and Memory in Humans 670

24.5 Behavioral Disorders Have Environmental

Components 670

MODERN APPROACHES TO UNDERSTANDING GENE FUNCTION

RbAp48 and a Potential Molecular Mechanism for Age-Related Memory Loss *671*

Schizophrenia Is a Complex Behavioral Disorder 672 Several Behavioral Disorders Share a Genetic Relationship 673



Epigenetics and Mental Illness 674 Addiction and Alcoholism Are Behaviors with Genetic and Environmental Causes 675

CASE STUDY Primate models for human disorders 677

EXPLORING GENOMICS

HomoloGene: Searching for Behavioral Genes 677

Summary Points 678

Insights and Solutions 678

Problems and Discussion Questions 678

25 Population and Evolutionary Genetics 681

25.1 Genetic Variation Is Present in Most Populations and Species 682

Detecting Genetic Variation by Artificial Selection 682 Variations in Nucleotide Sequence 682 Explaining the High Level of Genetic Variation in Populations 683

25.2 The Hardy-Weinberg Law Describes Allele Frequencies and Genotype Frequencies in Populations 684

25.3 The Hardy-Weinberg Law Can Be Applied to Human Populations 686

Testing for Hardy-Weinberg Equilibrium in a Population 687

Calculating Frequencies for Multiple Alleles in Populations 688 Calculating Allele Frequencies for X-linked Traits 689 Calculating Heterozygote Frequency 689

25.4 Natural Selection Is a Major Force Driving Allele Frequency Change 689

Detecting Natural Selection in Populations690Fitness and Selection690There Are Several Types of Selection691

- 25.5 Mutation Creates New Alleles in a Gene Pool 692
- **25.6** Migration and Gene Flow Can Alter Allele Frequencies 693
- **25.7** Genetic Drift Causes Random Changes in Allele Frequency in Small Populations 694 Founder Effects in Human Populations 694
- **25.8** Nonrandom Mating Changes Genotype Frequency but Not Allele Frequency 695 Inbreeding 696

25.9 Reduced Gene Flow, Selection, and Genetic Drift Can Lead to Speciation 696

Changes Leading to Speciation 697 The Rate of Macroevolution and Speciation 697

25.10 Phylogeny Can Be Used to Analyze Evolutionary

History 698

Constructing Phylogenetic Trees from Amino Acid Sequences 699

Molecular Clocks Measure the Rate of Evolutionary Change 699

Genomics and Molecular Evolution 699 The Complex Origins of Our Genome 699 Our Genome Is a Mosaic 702

GENETICS, TECHNOLOGY, AND SOCIETY

Tracking Our Genetic Footprints out of Africa 702

CASE STUDY An unexpected outcome 703

Summary Points 704

Insights and Solutions 704

Problems and Discussion Questions 705

SPECIAL TOPICS IN MODERN GENETICS 1

Epigenetics 708

Epigenetic Alterations to the Genome 709 DNA Methylation 709

■ BOX 1 The Beginning of Epigenetics 709

Histone Modification and Chromatin Remodeling 710 MicroRNAs and Long Noncoding RNAs 710

Epigenetics and Imprinting 711

Assisted Reproductive Technologies (ART) and Imprinting Defects 713

Epigenetics and Cancer 713

Epigenetics and the Environment 715

■ BOX 2 What More We Need to Know about Epigenetics and Cancer *715*

Epigenome Projects 716

SPECIAL TOPICS IN MODERN GENETICS 2

Emerging Roles of RNA 718

Catalytic Activity of RNAs: Ribozymes and the Origin of Life 718 Genetic Engineering of Ribozymes 720

Small Noncoding RNAs Play Regulatory Roles in Prokaryotes 721

Prokaryotes Have an RNA-Guided Viral Defense Mechanism 722

 BOX 1 RNA-Guided Gene Therapy with CRISPR/Cas Technology 724

Small Noncoding RNAs Mediate the Regulation

of Eukaryotic Gene Expression 724 siRNAs and RNA Interference 725 miRNAs Regulate Posttranscriptional Gene Expression 726 piRNAs Protect the Genome for Future Generations 726 RNA-Induced Transcriptional Silencing 727

Long Noncoding RNAs Are Abundant and Have Diverse Functions 728

IncRNAs Mediate Transcriptional Repression by Interacting with Chromatin-Regulating Complexes 728

IncRNAs Regulate Transcription Factor Activity 729

Circular RNAs Act as "Sponges" to Soak Up MicroRNAs 729

BOX 2 Do Extracellular RNAs Play Important Roles in Cellular Communication? 731

mRNA Localization and Translational Regulation in Eukaryotes 732

SPECIAL TOPICS IN MODERN GENETICS 3

DNA Forensics 735

DNA Profiling Methods 735

VNTR-Based DNA Fingerprinting 735

BOX 1 The Pitchfork Case: The First Criminal Conviction Using DNA Profiling 736

Autosomal STR DNA Profiling737Y-Chromosome STR Profiling738

Mitochondrial DNA Profiling 739

 BOX 2 Thomas Jefferson's DNA: Paternity and Beyond 740

Single-Nucleotide Polymorphism Profiling 740

Interpreting DNA Profiles 741

 BOX 3 The Pascal Della Zuana Case: DNA Barcodes and Wildlife Forensics 741

The Uniqueness of DNA Profiles 742

The Prosecutor's Fallacy 743 DNA Profile Databases 743

■ BOX 4 The Kennedy Brewer Case: Two Bite-Mark Errors and One Hit 743

Technical and Ethical Issues Surrounding DNA Profiling 744

 BOX 5 A Case of Transference: The Lukis Anderson Story 744

SPECIAL TOPICS IN MODERN GENETICS 4

Genomics and Personalized Medicine 746

Personalized Medicine and

Pharmacogenomics 746

Optimizing Drug Therapies 747

BOX 1 The Story of Pfizer's Crizotinib 747

Reducing Adverse Drug Reactions 749

Personalized Medicine and Disease Diagnostics 750

 BOX 2 The Pharmacogenomics Knowledge Base (PharmGKB): Genes, Drugs, and Diseases on the Web 751

Personal Genomics and Cancer 752

BOX 3 Personalized Cancer Diagnostics and Treatments: The Lukas Wartman Story 753

Personal Genomics and Disease Diagnosis: Analyzing One Genome 753

Technical, Social, and Ethical Challenges 754

BOX 4 Beyond Genomics: Personal Omics Profiling 755

SPECIAL TOPICS IN MODERN GENETICS 5

Genetically Modified Foods 758

What Are GM Foods? 759

Herbicide-Resistant GM Crops 759 Insect-Resistant GM Crops 760

■ BOX 1 The Tale of GM Salmon—Downstream Effects? *760*

Insect-Resistant GM Crops 760 GM Crops for Direct Consumption 761

- BOX 2 The Monarch Butterfly Story 762
- BOX 3 The Success of Hawaiian GM Papaya 763

Methods Used to Create GM Plants 763

Selectable Markers 765 Roundup-Ready® Soybeans 765 Golden Rice 2 766

GM Foods Controversies 766 Health and Safety 767 Environmental Effects 768

The Future of GM Foods 769

SPECIAL TOPICS IN MODERN GENETICS 6

Gene Therapy 772

What Genetic Conditions Are Candidates for Treatment by Gene Therapy? 772

How Are Therapeutic Genes Delivered? 773

Viral Vectors for Gene Therapy 773

BOX 1 ClinicalTrials.gov 774

Nonviral Delivery Methods 776

The First Successful Gene Therapy Trial 776

Gene Therapy Setbacks 777 Problems with Gene Therapy Vectors 778

Recent Successful Trials778Treating Retinal Blindness778HIV as a Vector Shows Promise in Recent Trials779

 BOX 2 Glybera Is the First Commercial Gene Therapy to Be Approved in the West 780

Targeted Approaches to Gene Therapy781DNA-Editing Nucleases for Gene Targeting781RNA Silencing for Gene Inhibition782

Future Challenges and Ethical Issues 784

Ethical Concerns Surrounding Gene Therapy 784BOX 3 Gene Doping for Athletic Performance? 784

Appendix ASelected Readings787Appendix BAnswers to Selected Problems799Glossary841Credits863Index867

Preface

It is essential that textbook authors step back and look with fresh eyes as each edition of their work is planned. In doing so, two main questions must be posed: (1) How has the body of information in their field-in this case Genetics-grown and shifted since the last edition; and (2) What pedagogic innovations might be devised and incorporated into the text that will unquestionably enhance students' learning? The preparation of the 11th edition of Concepts of Genetics, a text now entering its fourth decade of providing support for students studying in this field, has occasioned still another fresh look. And what we focused on in this new edition, in addition to the normal updating that is inevitably required, were two things: (1) the need to increase the opportunities for instructors and students to engage in active and cooperative learning approaches, either within or outside of the classroom; and (2) the need to provide more comprehensive coverage of important, emerging topics that do not yet warrant their own traditional chapters.

Regarding the first point, and as discussed in further detail below, we have added a new feature called Modern Understanding of Gene Function, which appears within many chapters. In addition, we have retained the very popular Genetics, Technology, and Society essays that appear at the end of many chapters. This feature includes an active learning format called Your Turn, which directly engages the student with provocative assignments. These features are in addition to Exploring Genomics entries, and together, these all may serve as the basis for interactions between small groups of students, either in or out of the classroom. Regarding emerging topics, we continue to include a unique approach in genetics textbooks that offers readers a set of abbreviated, highly focused chapters that we label Special Topics in Modern Genetics. In this edition, these provide uniquely cohesive coverage of six important topics: Epigenetics, Emerging Roles of RNA, Genomics and Personalized Medicine, DNA Forensics, Genetically Modified Foods, and Gene Therapy. Three of these (RNA, GM Foods, and Gene Therapy) are new to this edition.

Goals

In the 11th edition of *Concepts of Genetics*, as in all past editions, we have five major goals. Specifically, we have sought to:

Emphasize the basic concepts of genetics.

- Write clearly and directly to students in order to provide understandable explanations of complex, analytical topics.
- Maintain our strong emphasis on and provide multiple approaches to problem solving.
- Propagate the rich history of genetics, which so beautifully illustrates how information is acquired during scientific investigation.
- Create inviting, engaging, and pedagogically useful fullcolor figures enhanced by equally helpful photographs to support concept development.

These goals collectively serve as the cornerstone of *Concepts of Genetics*. This pedagogic foundation allows the book to be used in courses with many different approaches and lecture formats.

Writing a textbook that achieves these goals and having the opportunity to continually improve on each new edition has been a labor of love for us. The creation of each of the eleven editions is a reflection not only of our passion for teaching genetics, but also of the constructive feedback and encouragement provided by adopters, reviewers, and our students over the past three decades.

New to This Edition

Special Topics in Modern Genetics—We have been pleased with the popular reception that the Special Topics in Modern Genetics chapters has received. First introduced in the tenth edition, our goal has been to provide abbreviated, cohesive coverage of important topics in genetics that are not always easily located in textbooks. Professors have used these focused, flexible chapters as the backbone of lectures, as inspiration for student assignments outside of class, and as the basis of group assignments and presentations.

New to this edition are chapters on topics of great significance in genetics: Emerging Roles of RNA, Genetically Modified Foods, and Gene Therapy. For all Special Topic chapters, we have added a series of questions that send the student back into the chapter to review key ideas or provide the basis of personal contemplations and group discussions.

Modern Approaches to Understanding Gene Function This new feature highlights how advances in genetic technology have led to our modern understanding of gene function. Appearing in many chapters, this feature also prompts students to apply their analytical thinking skills, linking the experimental technology to the findings that enhance our understanding of gene function.

- Evolving Concept of the Gene Also new to this edition is a short feature, integrated in appropriate chapters, that highlights how scientists' understanding of what a gene is has changed over time. Since we cannot see genes, we must infer just what this unit of heredity is, based on experimental findings. By highlighting how scientists' conceptualization of the gene has advanced over time, we aim to help students appreciate the process of discovery that has led to an ever more sophisticated understanding of hereditary information.
- Concept Question A new feature, found as the second question in the Problems and Discussion Questions at the end of each chapter, asks the student to review and comment on common aspects of the Chapter Concepts, listed at the beginning of each chapter. This feature places added emphasis on our pedagogic approach of conceptual learning.
- Neurogenetics A major change that is evident in the Table of Contents involves Chapter 24. Previously entitled Behavior Genetics, this chapter has been reworked and redefined to reflect the wealth of information regarding the impact of genetics on the field of neurobiology, linking genetic analysis to brain function and brain disorders. Thus, the fully revised Chapter 24 is now entitled Neurogenetics.
- MasteringGenetics This robust online homework and assessment program guides students through complex topics in genetics, using in-depth tutorials that coach students to correct answers with hints and feedback specific to their misconceptions. New content for *Concepts of Genetics 11e* includes a library of Practice Problems that are like end of chapter questions and only appear in MasteringGenetics. These problems offer a valuable extension of questions available for assignments. These questions include wrong answer feedback to help students learn from their mistakes.

New and Updated Topics

While we have revised each chapter in the text to present the most current findings in genetics, below is a list of some of the most significant new and updated topics present in this edition.

Ch. 1: Introduction to Genetics

• New chapter introduction vignette emphasizing translational medicine

Ch. 3: Mendelian Genetics

- New Understanding Gene Function section: Identifying Mendel's Gene for Regulating White Flower Color in Peas
- New end-of-chapter problems based on Migaloo, the albino hump-backed whale

Ch. 7: Sex Determination and Sex Chromosomes

- New coverage on paternal age effects (PAEs) in humans
- New Understanding Gene Function section: Drosophila Sxl Gene Induces Female Development

Ch. 8: Chromosome Mutations: Variation in Number and Arrangement

- Updated coverage of fragile-X syndrome
- New Understanding Gene Function section: Mouse Models of Down Syndrome

Ch. 9: Extranuclear Inheritance

• New coverage on mitochondrial swapping and the prevention of mtDNA-based disorders

Ch. 11: DNA Replication and Recombination

- Updated coverage of DNA Pol III holoenzyme
- Revised figures involving DNA synthesis
- New coverage of the initiation of bacterial DNA synthesis
- New coverage of homologous recombination and gene conversion
- New coverage of replication of telomeric DNA
- New Understanding Gene Function section: Lethal Knockouts of DNA Ligase Genes

Ch. 12: DNA Organization in Chromosomes

• New coverage of kinetochore structure and function

Ch. 14: Translation and Proteins

• Revision of all ribosome figures

Ch. 15: Gene Mutation, DNA Repair, and Transposition

- New data on spontaneous mutation rates in humans.
- Reorganization and updates for mutation classification
- Updated coverage of xeroderma pigmentosum and DNA repair mechanisms
- New Understanding Gene Function section: Transposon-Mediated Mutations Reveal Genes Involved in Colorectal Cancer

Ch. 16: Regulation of Gene Expression in Prokaryotes

• Updated coverage of gene regulation by riboswitches

Ch. 17: Regulation of Gene Expression in Eukaryotes

- Expanded coverage of chromatin modifications
- Introduction of Weintraub and Groudine's experiments involving chromatin structure and transcription regulation
- Updated coverage of promoter and enhancer structures and functions
- Updated coverage of the mechanisms of transcription activation and repression
- Updated section on RNA silencing
- New section: ENCODE Data Are Transforming Our Concepts of Eukaryotic Gene Regulation
- New Understanding Gene Function section: MicroRNAs Regulate Ovulation in Female Mice

Ch. 18: Developmental Genetics

- New section: Binary Switch Genes and Signaling Pathways, including four new figures
- New Understanding Gene Function section: Single-Gene Signaling Mechanism Reveals Secrets to Head Regeneration in Planaria

Ch. 19: Cancer and Regulation of the Cell Cycle

- New coverage of the progressive nature of colorectal cancers
- Revised and updated coverage of driver and passenger mutations
- Expanded coverage of the role of viruses in human cancers

Ch. 20: Recombinant DNA Technology

- Expanded coverage and new figure on thirdgeneration DNA sequencing
- New section on gene targeting that includes content and figures on gene knockout animals, conditional knockouts, and transgenic animals

Ch. 21: Genomics, Bioinformatics, and Proteomics

- Updated coverage of the Human Microbiome Project
- New content introducing exome sequencing
- Updated coverage of personal genome projects
- Revised and expanded coverage of the Encyclopedia of DNA Elements (ENCODE) Project
- New content and figure covering chromatinimmunoprecipitation (ChIP) and ChIP-sequencing (ChIPSeq)
- New Case Study discussing the microbiome as a risk factor for disease

Ch. 22: Applications and Ethics of Genetic Engineering and Biotechnology

• New section and figure on Synthetic Biology for Bioengineering Applications

- New coverage and figure on deducing fetal genome sequences from maternal blood
- Updated coverage of prenatal genetic testing
- Updated coverage of the minimal genome
- New coverage involving genetic analysis by sequencing individual genomes for clinical purposes and single-cell sequencing
- Revised ethics section to include additional discussion on the analysis of whole genome sequences, preconception testing, DNA patents, and destiny predictions
- Major revision of PDQ content and additional new questions
- New Genetics, Technology, and Society essay: Privacy and Anonymity of Genomic Data
- New Case Study on cancer-killing bacteria

Ch. 23: Quantitative Genetics and Multifactorial Traits

• Updated coverage of quantitative trait loci (QTL) in studying multifactorial phenotypes

Ch. 24: Neurogenetics

- Conversion of the Behavior Genetics chapter to one entitled Neurogenetics, with emphasis on molecular events in the brain and nervous system related to behavior. Includes 10 new figures and 3 new tables.
- New Understanding Gene Function section: *RbAp48* and a Potential Molecular Mechanism for Age-Related Memory Loss

Ch. 25: Population and Evolutionary Genetics

- New coverage on macroevolution and the rate of speciation
- Revision of the discussion of the molecular clock
- Two new sections: The Complex Origins of Our Genome and Our Genome Is a Mosaic

Special Topic Chapter 1: Epigenetics

• New section: MicroRNAs and Long Non-Coding RNAs

Special Topic Chapter 2: Emerging Roles of RNA

• New chapter on the newly discovered emerging roles of RNA—focuses on the diverse functions of RNAs with an emphasis on noncoding RNA

Special Topic Chapter 3: DNA Forensics

- New coverage describing how DNA can be inadvertently transferred to a crime scene, leading to false arrests
- New coverage of DNA phenotyping